## FINANCIAL REPORT

Year Ended September 30, 2017

INTRODUCTORY SECTION

#### FINANCIAL REPORT TABLE OF CONTENTS

For the Year Ended September 30, 2017

		<u>Page</u>
I.	Introductory Section:	
	Table of Contents	i
	List of Principal Officials	ii
II.	Financial Section:	
	Independent Auditor's Report	1-2
	Management's Discussion and Analysis	3-10
	Basic Financial Statements:	
	Government-Wide Financial Statements:	
	Statement of Net Position	11
	Statement of Activities	12
	Fund Financial Statements:	40
	Balance Sheet - Governmental Funds	13
	Statement of Revenues, Expenditures and Changes in	
	Fund Balances - Governmental Funds	14
	Reconciliation of the Statement of Revenues, Expenditures and	
	Changes in Fund Balances of Governmental Funds to the Statement of Activities	15
		15
	Statement of Revenues, Expenditures and Changes in Fund	16
	Balance - Budget and Actual - General Fund Statement of Revenues, Expenditures and Changes in Fund Balance -	10
	Budget and Actual - Fire Special Revenue Fund	17
	Statement of Net Position - Proprietary Funds	18
	Statement of Revenues, Expenses and Changes in	10
	Fund Net Position - Proprietary Funds	19
	Statement of Cash Flows - Proprietary Funds	20
	Notes to Financial Statements	21-43
	Required Supplementary Information	21 40
	Schedule of Town's Proportionate Share of Net Pension Liability - FRS	44
	Schedule of Town's Contributions - FRS	45
III.	Other Reports:	
	Independent Auditor's Report on Internal Control over Financial	
	Reporting and on Compliance and Other Matters	
	Based on an Audit of Financial Statements Performed	
	In Accordance With Government Auditing Standards	46-47
	Management Letter	48-51
	Independent Accountant's Report on Compliance with the	
	Requirements of Section 218.415, Florida Statutes	52
	Communications with Those Charged with Governance	53-55
	Response to Management Comments	56

#### LIST OF PRINCIPAL OFFICIALS

As of September 30, 2017

#### MAYOR

Joe Wynkoop

#### TOWN COUNCIL

Jim Ley	Council President
Judy Smith	Council Vice President
Jim Peacock	Council Member
Billy Bates	Council Member
Allan Hartle	Council Member

#### TOWN CLERK

Brenda Brasher

FINANCIAL SECTION

### MCDIRMIT /// DAVIS CERTIFIED PUBLIC ACCOUNTANTS AND ADVISORS

#### **INDEPENDENT AUDITOR'S REPORT**

Honorable Mayor and Town Council *Town of Montverde, Florida* 

#### **Report on the Financial Statements**

We have audited the accompanying financial statements of the governmental activities, the business-type activities, and each major fund, of the *Town of Montverde, Florida*, as of and for the year ended September 30, 2017, and the related notes to the financial statements, which collectively comprise the Town's basic financial statements as listed in the table of contents.

#### Management's Responsibility for the Financial Statements

*Town of Montverde*'s management is responsible for the preparation and fair presentation of these financial statements in accordance with accounting principles generally accepted in the United States of America; this includes the design, implementation, and maintenance of internal control relevant to the preparation and fair presentation of financial statements that are free from material misstatement, whether due to fraud or error.

#### Auditor's Responsibility

Our responsibility is to express opinions on these financial statements based on our audit. We conducted our audit in accordance with auditing standards generally accepted in the United States of America and the standards applicable to financial audits contained in *Government Auditing Standards*, issued by the Comptroller General of the United States. Those standards require that we plan and perform the audit to obtain reasonable assurance about whether the financial statements are free from material misstatement.

An audit involves performing procedures to obtain audit evidence about the amounts and disclosures in the financial statements. The procedures selected depend on the auditor's judgment, including the assessment of the risks of material misstatement of the financial statements, whether due to fraud or error. In making those risk assessments, the auditor considers internal control relevant to the entity's preparation and fair presentation of the financial statements in order to design audit procedures that are appropriate in the circumstances, but not for the purpose of expressing an opinion on the effectiveness of the entity's internal control. Accordingly, we express no such opinion. An audit also includes evaluating the appropriateness of accounting principles used and the reasonableness of significant accounting estimates made by management, as well as evaluating the overall presentation of the financial statements.

We believe that the audit evidence we have obtained is sufficient and appropriate to provide a basis for our audit opinions.

#### Opinions

In our opinion, the financial statements referred to above present fairly, in all material respects, the respective financial position of the governmental activities, the business-type activities, and each major fund of Town of Montverde, as of September 30, 2017, and the respective changes in financial position and, where applicable, cash flows thereof and the respective budgetary comparison for the general fund and fire special revenue fund for the year then ended in accordance with accounting principles generally accepted in the United States of America.

#### MCDIRMIT DAVIS & COMPANY, LLC

934 NORTH MAGNOLIA AVENUE, SUITE 100 ORLANDO, FLORIDA 32803 TELEPHONE: 407-843-5406 FAX: 407-649-9339 EMAIL: INFO@MCDIRMITDAVIS.COM

#### **Other Matters**

#### Required Supplementary Information

Accounting principles generally accepted in the United States of America require that the Management's Discussion and Analysis, and pension plan disclosures on page 3 through 10, and 44 through 45 be presented to supplement the basic financial statements. Such information, although not a part of the basic financial statements, is required by the Governmental Accounting Standards Board who considers it to be an essential part of financial reporting for placing the basic financial statements in an appropriate operational, economic, or historical context. We have applied certain limited procedures to the required supplementary information in accordance with auditing standards generally accepted in the United States of America, which consisted of inquiries of management about the methods of preparing the information and comparing the information for consistency with management's responses to our inquiries, the basic financial statements, and other knowledge we obtained during our audit of the basic financial statements. We do not express an opinion or provide any assurance on the information because the limited procedures do not provide us with sufficient evidence to express an opinion or provide any assurance.

#### Other Information

Our audit was conducted for the purpose of forming opinions on the financial statements that collectively comprise *Town of Montverde*'s basic financial statements. The introductory section is presented for purposes of additional analysis and is not a required part of the financial statements.

#### Other Reporting Required by Government Auditing Standards

In accordance with *Government Auditing Standards*, we have also issued a report dated May 16, 2018 on our consideration of *Town of Montverde*'s internal control over financial reporting and on our tests of its compliance with certain provisions of laws, regulations, contracts, and grant agreements and other matters. The purpose of that report is to describe the scope of our testing of internal control over financial reporting and compliance and the results of that testing, and not to provide an opinion on internal control over financial reporting or on compliance. That report is an integral part of an audit performed in accordance with *Government Auditing Standards* in considering *Town of Montverde*'s internal control over financial reporting and compliance.

McDismit Davis & Company LLC

Orlando, Florida May 16, 2018

#### MANAGEMENT'S DISCUSSION AND ANALYSIS

As management of the *Town of Montverde, Florida* we offer readers of the *Town of Montverde's* financial statements this narrative overview and analysis of the financial activities of the *Town of Montverde* for the fiscal year ended September 30, 2017.

#### **Financial Highlights**

- The assets and deferred outflows of the *Town of Montverde* exceeded its liabilities and deferred inflows at the close of the most recent fiscal year by \$5,578,075 (net position). Of this amount, \$1,761,433 represents unrestricted net position, which may be used to meet the government's ongoing obligations to citizens and creditors.
- The government's total net position increased by \$343,354.
- As of the close of the current fiscal year, the *Town of Montverde's* governmental funds reported combined ending fund balances of \$1,694,709, an increase of \$150,715 in comparison with the prior year. Approximately 21% of this total amount, \$357,428, is available for spending at the government's discretion (unassigned fund balance).
- At the end of the current fiscal year, unassigned fund balance for the general fund was \$357,428, or 36% of total general fund expenditures.

#### **Overview of the Financial Statements**

The financial statements focus on both the Town as a whole (government-wide) and on the major individual funds. Both perspectives (government-wide and major fund) allow the user to address relevant questions, broaden a basis for comparison (year-to-year or government-to-government) and enhance the Town's accountability.

This discussion and analysis are intended to serve as an introduction to the *Town of Montverde's* (the Town) basic financial statements. The Town's basic financial statements comprise three components: 1) government-wide financial statements, 2) fund financial statements, and 3) notes to the financial statements. This report also contains other supplementary information in addition to the basic financial statements themselves.

#### **Government-Wide Financial Statements**

The government-wide financial statements are designed to provide readers with a broad overview of the *Town of Montverde's* financial position, in a manner similar to a private-sector business. They include a *Statement of Net Position* and a *Statement of Activities*.

The *Statement of Net Position* presents information on all of the Town's assets, liabilities, and deferred inflows/outflows of resources, with the difference between them reported as net position. Over time, increases or decreases in net position may serve as a useful indicator of whether the financial position of the Town is improving or deteriorating.

The *Statement of Activities* presents information showing how the government's net position changed during the most recent fiscal year. All changes in net position are reported as soon as the underlying event giving rise to the change occurs, regardless of the timing of related cash flows. Thus, revenues and expenses are reported in this statement for some items that will only result in cash flows in future fiscal periods (e.g., uncollected taxes and earned but unused vacation leave).

Both of the government-wide financial statements distinguish functions of the *Town of Montverde* that are principally supported by taxes and intergovernmental revenues (*governmental activities*) from other functions that are intended to recover all or a significant portion of their costs through user fees and charges (*business-type activities*). The governmental activities of the *Town of Montverde* include general government, public safety, physical environment, transportation, and culture and recreation services. The business-type activities of the *Town of Montverde* include the Water Utility.

The government-wide financial statements include only the *Town of Montverde* itself (known as the *primary government*).

The government-wide financial statements can be found on pages 11 - 12 of this report.

#### Fund Financial Statements

A *fund* is a grouping of related accounts that is used to maintain control over resources that have been segregated for specific activities or objectives. The *Town of Montverde*, like other state and local governments, uses fund accounting to ensure and demonstrate compliance with finance-related legal requirements. All of the funds of the *Town of Montverde* can be divided into two categories: governmental funds and proprietary funds.

**Governmental Funds** - Governmental funds are used to account for essentially the same functions reported as governmental activities in the government-wide financial statements. However, unlike the government-wide financial statements, governmental fund financial statements focus on *near-term inflows and outflows of spendable resources*, as well as on *balances of spendable resources* available at the end of the fiscal year. Such information may be useful in evaluating a government's near-term financing requirements.

Because the focus of governmental funds is narrower than that of the government-wide financial statements, it is useful to compare the information presented for *governmental funds* with similar information presented for *governmental activities* in the government-wide financial statements. By doing so, readers may better understand the long-term impact of the government's near-term financing decisions. Both the governmental fund Balance Sheet and the governmental fund Statement of Revenues, Expenditures, and Changes in Fund Balances provide a reconciliation to facilitate this comparison between *governmental funds* and *governmental activities*.

The *Town of Montverde* maintains two individual governmental funds. Information is presented separately in the governmental funds Balance Sheet and in the governmental fund Statement of Revenues, Expenditures, and Changes in Fund Balances for the General Fund and the Fire Special Revenue Fund which are considered to be major funds.

The *Town of Montverde* adopts an annual appropriated budget for all of its governmental funds. Budgetary comparison statements have been provided for the General Fund, and the Fire Special Revenue Fund to demonstrate compliance with this budget at pages 16 - 17.

The basic governmental fund financial statements can be found on pages 13 - 15 of this report.

**Proprietary Funds** - Town of Montverde maintains one type of proprietary fund. Enterprise funds are used to report the same functions presented as *business-type activities* in the government-wide financial statements. The *Town of Montverde* uses an enterprise fund to account for the Water Utility.

Proprietary funds provide the same type of information as the government-wide financial statements, only in more detail. The proprietary fund financial statements provide more detailed information for the Water Utility.

The basic proprietary fund financial statements can be found on pages 18 - 20 of this report.

**Notes to the Financial Statements** - The notes provide additional information that is essential to a full understanding of the data provided in the government-wide and fund financial statements. The notes to financial statements can be found on pages 21 - 43 of this report.

Required Supplementary Information (RSI) - RSI can be found on page 44 - 45 of this report.

#### **Government-Wide Financial Analysis**

**Statement of Net Position** - As noted earlier, net position may serve over time as a useful indicator of a government's financial position. In the case of the *Town of Montverde*, assets exceeded liabilities by \$5,578,075 at the close of the most recent fiscal year. The following table reflects the condensed statement of net position for the current and prior year. For more detail see the Statement of Net Position on page 11.

	Governmen	tal Activities	Business-Ty	vpe Activities	Total Primar	y Government
	2017	2016	2017	2016	2017	2016
Assets:						
Current and other assets	\$ 1,785,538	\$ 1,584,273	\$ 582,246	\$ 480,874	\$ 2,367,784	\$ 2,065,147
Capital Assets	2,294,764	2,386,945	1,209,597	1,265,247	3,504,361	3,652,192
Total Assets	4,080,302	3,971,218	1,791,843	1,746,121	5,872,145	5,717,339
Deferred Outflows	32,610	32,024	36,162	34,518	68,772	66,542
Liabilities:						
Long term liabilities	88,173	89,411	97,776	96,378	185,949	185,789
Other liabilities	90,829	40,279	69,598	321,299	160,427	361,578
Total Liabilities	179,002	129,690	167,374	417,677	346,376	547,367
Deferred Inflows	7,808	863	8,658	930	16,466	1,793
Net Position:						
Net investment in capital assets	2,294,764	2,386,945	1,209,597	1,265,247	3,504,361	3,652,192
Restricted	312,281	156,734	-	-	312,281	156,734
Unrestricted	1,319,057	1,329,010	442,376	96,785	1,761,433	1,425,795
Total Net Position	\$ 3,926,102	\$ 3,872,689	\$ 1,651,973	\$ 1,362,032	\$ 5,578,075	\$ 5,234,721

#### Town of Montverde Statement of Net Position

\$3,504,361 (63%) of the Town's net position reflects its investment in capital assets (e.g., land, buildings, improvements, infrastructure and equipment) less any related debt used to acquire those assets that is still outstanding. The Town uses these capital assets to provide services to citizens; consequently, these assets are not available for future spending. The Town has no long-term debt.

Net position that are subject to external restrictions as to how they may be used total \$312,281 (5%). The remaining balance of *unrestricted net position* (\$1,761,433 or 32%) may be used to meet the government's ongoing obligations to citizens and creditors.

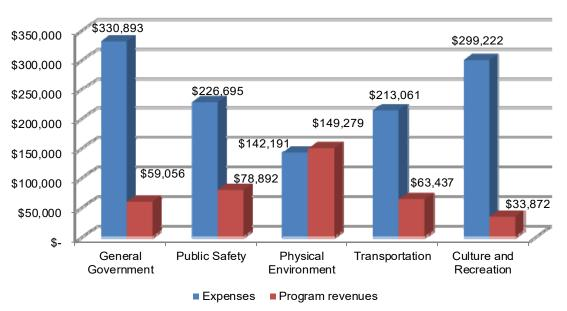
The Town's net position increased by \$343,354 during the current fiscal year. The following table reflects the condensed Statement of Activities for the current year. For more detail see the Statement of Activities on page 12.

	c	Governmen	tal A	ctivities	E	Business-Ty	vpe A	ctivities	Total Primary G			overnment	
		2017		2016		2017		2016		2017		2016	
Revenues:													
Program revenues -													
Charges for services	\$	298,149	\$	279,921	\$	650,758	\$	298,711	\$	948,907	\$	578,632	
Operating grants and													
contributions		86,387		52,149		-		-		86,387		52,149	
Capital grants and													
contributions		-		-		9,064		-		9,064		-	
General revenues -													
Property taxes		230,161		220,031		-		-		230,161		220,031	
Franchise and utility													
Taxes		236,247		224,298		-		-		236,247		224,298	
Intergovernmental		327,321		293,074		-		-		327,321		293,074	
Investment income													
and miscellaneous		87,210		64,302		1,948		1,578		89,158		65,880	
Total revenues		1,265,475		1,133,775		661,770		300,289		1,927,245		1,434,064	
Expenses:													
General government		330,893		260,811		-		-		330,893		260,811	
Public safety		226,695		239,039		-		-		226,695		239,039	
Physical environment		142,191		136,264		-		-		142,191		136,264	
Transportation		213,061		132,579		-		-		213,061		132,579	
Culture and recreation		299,222		249,446		-		-		299,222		249,446	
Water				-		371,829		320,264		371,829		320,264	
Total expenses		1,212,062		1,018,139		371,829		320,264		1,583,891		1,338,403	
Increase (Decrease) in													
Net Position		53,413		115,636		289,941		(19,975)		343,354		95,661	
Net Position - October 1		3,872,689		3,757,053		1,362,032		1,382,007		5,234,721		5,139,060	
Net Position - September 30	\$	3,926,102	\$	3,872,689	\$	1,651,973	\$	1,362,032	\$	5,578,075	\$	5,234,721	

#### *Town of Montverde* <u>Changes in Net Position</u>

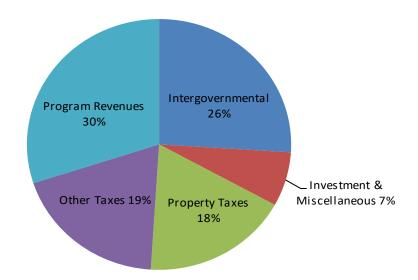
**Governmental Activities** - Governmental activities increased the *Town of Montverde's* net position by \$53,413. This increase was primarily due to the increase in grant revenue and tax revenue received in the current year.

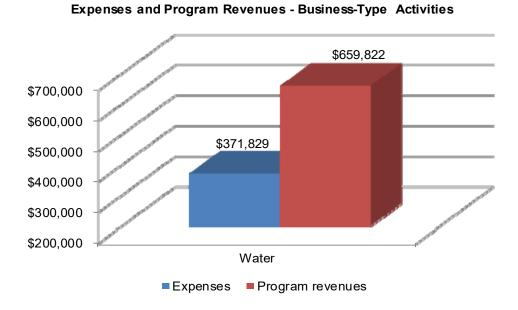
**Business-Type Activities** - Business-type activities increased the *Town of Montverde's* net position by \$289,941. This increase was primarily due to the increase in charges for services revenue received in the current year.



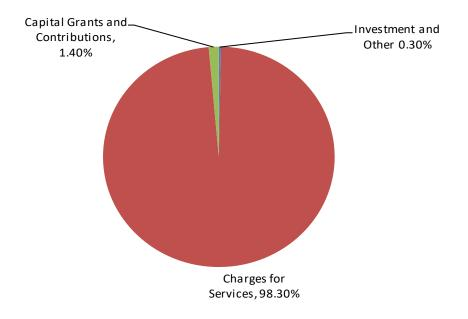
#### **Expenses and Program Revenues - Governmental Activities**

Revenue by Source - Governmental Activities





Revenue by Source - Business-Type Activities



#### Financial Analysis of the Government's Funds

As noted earlier, the *Town of Montverde* uses fund accounting to ensure and demonstrate compliance with finance-related requirements.

**Governmental Funds** - The focus of the Town's *governmental funds* is to provide information on near-term inflows, outflows, and balances of *spendable* resources. Such information is useful in assessing the *Town of Montverde's* financing requirements. In particular, *unassigned fund balance* may serve as a useful measure of a government's net resources available for spending at the end of the fiscal year.

As of the end of the current fiscal year, the *Town of Montverde's* governmental funds reported combined ending fund balances of \$1,694,709, an increase of \$150,715 in comparison with the prior year. Approximately 21% or \$357,428 of this total amount constitutes unassigned fund balance, which is available for spending at the government's discretion. The remainder of fund balance is restricted or assigned to indicate that it is 1) restricted for particular purposes (\$312,281), or 2) assigned for particular purposes (\$1,025,000).

The general fund is the chief operating fund of the *Town of Montverde*. At the end of the current fiscal year, unassigned fund balance of the General Fund was \$357,428 while total fund balance was \$1,659,956. As a measure of the General Fund's liquidity, it may be useful to compare both unassigned fund balance and total fund balance to total fund expenditures. Unassigned and total fund balance represent 32% and 152% respectively, of total General Fund expenditures and transfers out.

The fund balance of the general fund increased by \$138,647 during the current fiscal year. This can primarily be attributed to higher than expected franchise and utility revenues as well as planned capital projects that were not started before year end.

The fund balance of the Fire increased by \$12,068. This is due to transfers in from the general fund.

**Proprietary Funds** - The Town Montverde's proprietary funds provide the same type of information found in the government-wide financial statements, but in more detail.

Unrestricted net position of the proprietary funds at the year-end amounted to \$442,376. The total increase in net position for these funds was \$289,941. Other factors concerning the finances of these funds have already been addressed in the discussion of the *Town* of *Montverde's* business-type activities.

#### General Fund Budgetary Highlights

During the year, actual revenues were \$149,343 more than budgeted revenues and actual expenditures were \$45,072 more than budgeted expenditures. The difference between the original General Fund budget and the final amended General Fund budget resulted in no difference in appropriations from fund balance. The increase in expenditures was for additional services needed for Town parks.

#### **Capital Asset and Debt Administration**

**Capital Assets** - The *Town of Montverde*'s investment in capital assets for its governmental and business-type activities as of September 30, 2017, amounts to \$3,504,361 (net of accumulated depreciation), for a decrease of \$147,831 from the prior year. This investment in capital assets includes land, buildings, improvements, machinery and equipment and infrastructure. The total decrease in the Town's investment in capital assets for the current fiscal year was 4.05% (a 3.86% decrease for governmental activities, and 4.40% decrease for business-type activities).

#### Town of Montverde Capital Assets (Net of Depreciation)

	G	Governmen	tal A	ctivities	В	usiness-Ty	pe A	ctivities	Total Primary Government			
	2017		2016			2017		2016		2017		2016
Land	\$	490,804	\$	490,804	\$	300,963	\$	300,963	\$	791,767	\$	791,767
Buildings		656,479		679,708		-		-		656,479		679,708
Improvements		595,182		597,871		-		-		595,182		597,871
Infrastructure		483,812		520,696		831,265		881,695		1,315,077		1,402,391
Equipment		68,487		97,866		77,369		82,589		145,856		180,455
Total	\$	2,294,764	\$	2,386,945	\$	1,209,597	\$	1,265,247	\$	3,504,361	\$	3,652,192

Additional information on the *Town of Montverde's* capital assets can be found in Note 5 of this report.

Long-Term Debt - The Town has no long-term debt outstanding at September 30, 2017.

#### Next Year's Budget and Rates

During the current fiscal year, the unassigned fund balance in the General Fund totaled \$357,428. None of the unassigned fund balance is budgeted for appropriations in the 2018 budget. The Town is expecting to incur enough revenues in 2018 to cover expenditures to mitigate any need to draw on 2017 unassigned fund balance.

#### Requests for Information

This financial report is designed to provide a general overview of the *Town of Montverde*'s finances for all those with an interest in the government's finances. Questions concerning any of the information should be addressed to the office of the Town Clerk, *Town of Montverde*, 17404 6th Street, Montverde, FL 34756.

**BASIC FINANCIAL STATEMENTS** 

#### STATEMENT OF NET POSITION

September 30, 2017

	 vernmental Activities	iness-type ctivities	Total
ASSETS:			
Cash and cash equivalents	\$ 1,706,142	\$ 474,172	\$ 2,180,314
Receivables, net	40,215	51,048	91,263
Internal balances	4,227	(4,227)	-
Due from other governments	23,770	-	23,770
Prepaids	11,184	3,728	14,912
Restricted cash	-	57,525	57,525
Capital Assets:			
Capital assets not being depreciated	490,804	300,963	791,767
Capital assets, net of accumulated depreciation	 1,803,960	 908,634	2,712,594
Total assets	 4,080,302	 1,791,843	 5,872,145
DEFERRED OUTFLOWS OF RESOURCES:			
Deferred outflows of pension earnings	 32,610	 36,162	 68,772
LIABILITIES:			
Accounts payable and accrued expenses	90,829	5,909	96,738
Deposits payable	-	57,525	57,525
Unearned revenue	-	6,164	6,164
Noncurrent liabilities:			
Net pension liability	 88,173	 97,776	 185,949
Total liabilities	 179,002	 167,374	 346,376
DEFERRED INFLOWS OF RESOURCES:			
Deferred inflows of pension earnings	 7,808	 8,658	 16,466
NET POSITION:			
Net investment in capital assets	2,294,764	1,209,597	3,504,361
Restricted for:			
Fire	34,753	-	34,753
Historical	3,636	-	3,636
Police	7,216	-	7,216
Infrastructure	255,112	-	255,112
Cemetery	11,564	-	11,564
Unrestricted	 1,319,057	 442,376	 1,761,433
Total net position	\$ 3,926,102	\$ 1,651,973	\$ 5,578,075

#### STATEMENT OF ACTIVITIES

For the Year Ended September 30, 2017

					Net (Expense) Re	evenue and Change	es in Net Position
			Program Revenu		F	rimary Governme	nt
Functions/Programs	Expenses	Charges for Services	Operating Grants and Contributions	Capital Grants and Contributions	Governmental Activities	Business-type Activities	Total
Primary Government							
Governmental Activities							
General Government	\$ 330,893	\$ 36,106	\$ 22,950	\$-	\$ (271,837)	\$-	\$ (271,837)
Public Safety	226,695	78,892	-	-	(147,803)	-	(147,803)
Physical Environment	142,191	149,279	-	-	7,088	-	7,088
Transportation	213,061	-	63,437	-	(149,624)	-	(149,624)
Culture and Recreation	299,222	33,872	-		(265,350)		(265,350)
Total governmental activities	1,212,062	298,149	86,387		(827,526)		(827,526)
Business-type activities:							
Water	371,829	650,758		9,064		287,993	287,993
Total business-type activities	371,829	650,758		9,064		287,993	287,993
Total primary government	\$ 1,583,891	\$ 948,907	\$ 86,387	\$ 9,064	(827,526)	287,993	(539,533)
		General Rever	nues:				
		Property taxe	es		230,161	-	230,161
		Franchise an	d utility taxes		236,247	-	236,247
		Intergovernm	nental		327,321	-	327,321
		Unrestricted	investment earning	gs	7,376	1,948	9,324
		Miscellaneou	IS		79,834		79,834
		Total gene	ral revenues		880,939	1,948	882,887
		Chang	e in net position		53,413	289,941	343,354
		Net Position - b	beginning		3,872,689	1,362,032	5,234,721
		Net Position - e	ending		\$ 3,926,102	\$ 1,651,973	\$ 5,578,075

The accompanying Notes to Financial Statements are an integral part of this statement.

#### BALANCE SHEET GOVERNMENTAL FUNDS

September 30, 2017

	Ge	neral Fund	Fi	re Fund	Go	Total vernmental Funds
ASSETS: Cash and cash equivalents Accounts receivable, net Due from other funds Due from other governments Prepaid costs	\$	1,665,840 40,215 4,227 23,770 7,862	\$	40,302 - - 3,322	\$	1,706,142 40,215 4,227 23,770 11,184
Total assets	\$	1,741,914	\$	43,624	\$	1,785,538
LIABILITIES: Accounts payable Other accrued expenses	\$	79,665 2,293	\$	8,871 -	\$	88,536 2,293
Total liabilities		81,958		8,871		90,829
FUND BALANCES: Restricted:						
Fire		-		34,753		34,753
Historical		3,636		-		3,636
Police Infrastructure		7,216 255,112		-		7,216 255,112
Cemetery		11,564		-		11,564
Assigned for capital replacement		1,025,000		-		1,025,000
Unassigned		357,428		-		357,428
Total fund balances		1,659,956		34,753		1,694,709
Total Liabilities and Fund Balances	\$	1,741,914	\$	43,624		
Amounts reported for governmental activities in the statemer	nt of ne	t position are d	ifferent	because:		
Capital assets used in governmental activities are not curre therefore are not reported in the funds.	ent fina	ancial resources	s and			2,294,764
Deferred inflows and outflows of resources related to pens in the governmental funds.	ion eai	mings are not re	ecogniz	ed		24,802
Long-term liabilities are not due and payable in the current reported in the funds.	perioc	l and therefore	are not			(88,173)
Net Position of Governmental Activities					\$	3,926,102

The accompanying Notes to Financial Statements are an integral part of this statement.

#### STATEMENT OF REVENUES, EXPENDITURES AND CHANGES IN FUND BALANCES GOVERNMENTAL FUNDS

For the Year Ended September 30, 2017

	60	neral Fund	Ei	e Fund	Go	Total vernmental Funds
REVENUES:	Ge			erunu		Fullus
Taxes:						
Property	\$	230,161	\$	-	\$	230,161
Franchise and utility	,	236,247	,	-		236,247
Fees and fines		2,624		-		2,624
Special assessments		-		76,632		76,632
Intergovernmental		413,708		-		413,708
Charges for services		218,893		-		218,893
Investment earnings		7,376		-		7,376
Miscellaneous		79,834		-		79,834
Total revenues		1,188,843		76,632		1,265,475
EXPENDITURES: Current:						
General government		316,500		-		316,500
Public safety		103,790		112,734		216,524
Physical environment		142,191		-		142,191
Transportation		182,963		-		182,963
Culture and recreation		256,582		-		256,582
Total expenditures		1,002,026		112,734		1,114,760
Excess (deficiency) of revenues over expenditures		186,817		(36,102)		150,715
OTHER FINANCING SOURCES (USES):						
Transfers in		-		48,170		48,170
Transfers out		(48,170)		-		(48,170)
Total other financing sources (uses)		(48,170)		48,170		-
Net change in fund balances		138,647		12,068		150,715
Fund balances - beginning		1,521,309		22,685		1,543,994
Fund balances - ending	\$	1,659,956	\$	34,753	\$	1,694,709
						· · ·

#### RECONCILIATION OF THE STATEMENT OF REVENUES, EXPENDITURES AND CHANGES IN FUND BALANCES OF GOVERNMENTAL FUNDS TO THE STATEMENT OF ACTIVITIES

#### For the Year Ended September 30, 2017

Net Change in Fund Balances - total governmental funds:	\$ 150,715
Amounts reported for Governmental Activities in the Statement of Activities are different because:	
Governmental funds report outlays for capital assets as expenditures because such outlays use current financial resources. In contrast, the Statement of Activities reports only a portion of the outlay as expense. The outlay is allocated over the assets' estimated useful lives as depreciation expense for the period.	
This is the amount by which capital outlays were less than depreciation in the current period.	(87,707)
The net effect of various miscellaneous transactions involving capital assets (i.e. sales, trade-ins and disposals) is to decrease net position	(4,474)
Governmental funds report cash contributions to pensions as expenditures because they consume current financial resources. The Statement of Activities reports the change in pension liability and related deferrals as pension expense. This is the amount of the difference between the two amounts.	(5,121)
Change in net position of governmental activities	\$ 53,413

#### STATEMENT OF REVENUES, EXPENDITURES AND CHANGES IN FUND BALANCE -BUDGET AND ACTUAL GENERAL FUND

For the Year Ended September 30, 2017

	Budgeted	Amo	ounts	Actual Amounts, Budgetary Basis	Fina P	ance with I Budget - ositive egative)
	 Original		Final			
REVENUES:						
Taxes:						
Property taxes	\$ 229,785	\$	229,785	\$ 230,161	\$	376
Franchise and utility	201,815		201,815	236,247		34,432
Fees and Fines	1,800		1,800	2,624		824
Intergovernmental	359,800		359,800	413,708		53,908
Charges for Services	175,500		175,500	218,893		43,393
Investment Earnings	6,000		6,000	7,376		1,376
Miscellaneous	 64,800		64,800	 79,834		15,034
Total revenues	 1,039,500		1,039,500	 1,188,843		149,343
EXPENDITURES:						
Current:						
General government	291,039		291,039	316,500		(25,461)
Public safety	109,865		109,865	103,790		6,075
Physical environment	138,200		138,200	142,191		(3,991)
Transportation	188,708		188,708	182,963		5,745
Culture and recreation	 229,142		229,142	 256,582		(27,440)
Total expenditures	 956,954		956,954	 1,002,026		(45,072)
Excess (deficiency) of revenues over expenditures	 82,546		82,546	 186,817		104,271
OTHER FINANCING SOURCES:						
Transfers out	 (48,170)		(48,170)	 (48,170)		-
Total other financing sources	 (48,170)		(48,170)	 (48,170)		-
Net change in fund balances	34,376		34,376	138,647		104,271
Fund Balance - beginning	 1,521,309		1,521,309	 1,521,309		-
Fund Balance - ending	\$ 1,555,685	\$	1,555,685	\$ 1,659,956	\$	104,271

The accompanying Notes to Financial Statements are an integral part of this statement.

#### STATEMENT OF REVENUES, EXPENDITURES AND CHANGES IN FUND BALANCES -BUDGET AND ACTUAL FIRE SPECIAL REVENUE FUND

For the Year Ended September 30, 2017

	Budgeted Amounts Original Final			Aı Bı	Actual mounts, udgetary Basis	Fina P	ance with I Budget - ositive egative)	
	C	original		Final				
REVENUES: Taxes:								
Special assessments	\$	75,700	\$	75,700	\$	76,632	\$	932
Total revenues		75,700		75,700		76,632		932
EXPENDITURES: Current:								
Public safety		123,870		123,870		112,734		11,136
Total expenditures		123,870		123,870		112,734		11,136
Excess (deficiency) of revenues over expenditures		(48,170)		(48,170)		(36,102)		12,068
OTHER FINANCING USES:								
Transfers in		48,170		48,170		48,170		-
Total other financing uses		48,170		48,170		48,170		-
Net change in fund balances		-		-		12,068		12,068
Fund Balance - beginning		22,685		22,685		22,685		-
Fund Balance - ending	\$	22,685	\$	22,685	\$	34,753	\$	12,068

#### STATEMENT OF NET POSITION PROPRIETARY FUNDS

September 30, 2017

	Water Fund	
ASSETS:		
Current assets:	¢	474 470
Cash and cash equivalents Accounts receivable, net	\$	474,172 51,048
Prepaid items		3,728
Restricted cash		57,525
Total current assets		586,473
Noncurrent assets:		
Capital assets:		200.062
Land Infrastructure		300,963
Machinery and equipment		1,737,753 168,711
Less accumulated depreciation		(997,830)
Total noncurrent assets		1,209,597
Total assets		1,796,070
DEFERRED OUTFLOWS OF RESOURCES: Deferred outflows of pension earnings		36,162
Current Liabilities:		
Accounts payable		3,421
Accrued liabilities		2,488
Due to other funds		4,227
Customer deposits payable		57,525
Unearned revenue		6,164
Total current liabilities		73,825
Noncurrent Liabilities:		
Net pension liability		97,776
Total noncurrent liabilities		97,776
Total liabilities		171,601
DEFERRED INFLOWS OF RESOURCES:		
Deferred inflows of pension earnings		8,658
NET POSITION:		
Net investment in capital assets		1,209,597
Unrestricted		442,376
Total net position	\$	1,651,973

The accompanying Notes to Financial Statements are an integral part of this statement.

#### STATEMENT OF REVENUES, EXPENSES AND CHANGES IN FUND NET POSITION -PROPRIETARY FUND

For the Year Ended September 30, 2017

	Water Fund	
REVENUES: User charges Other revenues	\$	612,150 38,608
Total operating revenues		650,758
OPERATING EXPENSES: Salaries and benefits Contractual services Repairs and maintenance Other supplies and expenses Depreciation		194,536 44,219 24,712 46,871 55,442
Total operating expenses		365,780
Operating income (loss)		284,978
NONOPERATING REVENUES (EXPENSES): Interest and investment income Loss on disposal of capital assets Total nonoperating revenue (expenses) Income before transfers		1,948 (6,049) (4,101) 280,877
Impact Fees Change in net position		9,064 289,941
Total Net Position - beginning Total Net Position - ending	\$	1,362,032 1,651,973

#### STATEMENT OF CASH FLOWS PROPRIETARY FUNDS

For the Year Ended September 30, 2017

	Water Fund
Cash Flows from Operating Activities: Receipts from customers Payments to suppliers Payments to employees	\$ 380,279 (120,002) (187,227)
Net cash provided by operating activities	73,050
Cash Flows from Capital and Related Financing Activities: Purchase of capital assets Impact Fees	(5,841) 9,064
Net cash used by capital and related financing activities	3,223
Cash Flows from Investing Activities: Investment income	1,948
Net cash provided by investing activities	1,948
Net Increase in Cash and Cash Equivalents	78,221
Cash and Cash Equivalents - beginning	453,476
Cash and Cash Equivalents - ending	\$ 531,697
Classified As: Cash and cash equivalents Restricted cash and cash equivalents Total	\$ 474,172 57,525 \$ 531,697
Reconciliation of Operating Income to Net Cash Provided (Used) By Operating Activities Operating income (loss)	\$ 284,978
Adjustments Not Affecting Cash: Depreciation and amortization	55,442
Change in Assets and Liabilities: Decrease (increase) in accounts receivable (Increase) decrease in prepaids Decrease (increase) deferred outflows Increase (decrease) in accounts payable Increase (decrease) in accrued liabilities Increase (decrease) in customer deposits Increase (decrease) in unearned revenues Increase (decrease) in net pension liability Increase (decrease) in deferred inflows Total adjustments	(19,423) (3,728) (1,644) (472) (173) 359 (251,415) 1,398 7,728 (211,928)
Net Cash Provided by Operating Activities	\$ 73,050

The accompanying Notes to Financial Statements are an integral part of this statement.

NOTES TO FINANCIAL STATEMENTS

#### NOTES TO FINANCIAL STATEMENTS

September 30, 2017

#### Note 1 - Summary of Significant Accounting Policies:

#### A. Reporting Entity

The *Town of Montverde*, Florida ("the Town") is a political subdivision of the state of Florida located in Lake County. The *Town of Montverde* was originally incorporated under the laws of the State of Florida on May 18, 1925. The legislative branch of the Town is composed of a Mayor and a five (5) member elected Council. The Town Council is responsible for the establishment and adoption of policy. The execution of such policy is the responsibility of the Town Mayor. The Town provides the following services authorized by its charter: public safety (law enforcement and fire control), roads and streets, culture and recreation, planning and zoning, and water utility services.

#### B. Government-Wide and Fund Financial Statements

The government-wide financial statements (i.e., the statement of net position and the statement of activities) report information on all of the nonfiduciary activities of the Town. For the most part, the effect of interfund activity has been removed from these statements. *Governmental activities*, which normally are supported by taxes and intergovernmental revenues, are reported separately from *business-type activities*, which rely to a significant extent on fees and charges for support.

The statement of activities demonstrates the degree to which the direct expenses of a given function or segment is offset by program revenues. *Direct expenses* are those that are clearly identifiable with a specific function or segment. *Program revenues* include 1) charges to customers or applicants who purchase, use, or directly benefit from goods, services, or privileges provided by a given function or segment and 2) grants and contributions that are restricted to meeting the operational or capital requirements of a particular function or segment. Taxes and other items not properly included among program revenues are reported instead as *general revenues*.

Separate financial statements are provided for governmental funds and proprietary funds. Major individual governmental funds and major individual enterprise funds are reported as separate columns in the fund financial statements.

#### NOTES TO FINANCIAL STATEMENTS - CONTINUED

September 30, 2017

#### Note 1 - Summary of Significant Accounting Policies (Continued):

#### C. Measurement Focus, Basis of Accounting, and Financial Statement Presentation

The government-wide financial statements are reported using the *economic resources measurement focus* and the *accrual basis of accounting,* as are the proprietary fund and fiduciary fund financial statements. Revenues are recorded when earned and expenses are recorded when a liability is incurred, regardless of the timing of related cash flows. Property taxes are recognized as revenues in the year for which they are levied. Grants and similar items are recognized as revenue as soon as all eligibility requirements imposed by the provider have been met.

Governmental fund financial statements are reported using the *current financial resources measurement focus* and the *modified accrual basis of accounting*. Revenues are recognized as soon as they are both measurable and available. Revenues are considered to be *available* when they are collectible within the current period or soon enough thereafter to pay liabilities of the current period. For this purpose, the government considers revenues to be available if they are collected within 60 days of the end of the current fiscal period. Expenditures generally are recorded when a liability is incurred, as under accrual accounting. However, debt service expenditures, as well as expenditures related to compensated absences and claims and judgments, are recorded only when payment is due.

Property taxes, franchise taxes, licenses, and interest associated with the current fiscal period are all considered to be susceptible to accrual and so have been recognized as revenues of the current fiscal period. Only the portion of special assessments receivable due within the current fiscal period is considered to be susceptible to accrual as revenue of the current period. All other revenue items are considered to be measurable and available only when cash is received by the Town.

The government reports the following funds:

#### Major Governmental Funds

The *General Fund* is the government's primary operating fund. It accounts for all financial resources of the general government, except those required to be accounted for in another fund.

The *Fire Special Revenue Fund* is a special revenue fund established to account for the proceeds and uses of the fire special assessment, which is used for the operations of the volunteer fire department.

#### NOTES TO FINANCIAL STATEMENTS - CONTINUED

September 30, 2017

#### Note 1 - Summary of Significant Accounting Policies (Continued):

#### C. Measurement Focus, Basis of Accounting, and Financial Statement Presentation (Continued):

#### **Major Proprietary Funds**

*Water Fund* is used to account for the operations of the Town's water system, which are financed in a manner similar to private business enterprises, where the costs, including depreciation, of providing services to the general public on an ongoing basis are financed primarily through user charges.

As a general rule the effect of interfund activity has been eliminated from the government-wide financial statements. Exceptions to this general rule are other charges between the Town's water function and various other functions of the government. Elimination of these charges would distort the direct costs and program revenues reported for the various functions concerned.

Amounts reported as *program revenues* include 1) charges to customers or applicants for goods, services, or privileges provided, 2) operating grants and contributions, and 3) capital grants and contributions, including special assessments. Internally dedicated resources are reported as *general revenues* rather than as program revenues. Likewise, general revenues include all taxes.

Proprietary funds distinguish *operating* revenues and expenses from *nonoperating* items. Operating revenues and expenses generally result from providing services and producing and delivering goods in connection with a proprietary fund's principal ongoing operations. The principal operating revenues of the Town's water fund are charges to customers for sales and services. The Town also recognizes as operating revenue the portion of tap fees intended to recover the cost of connecting new customers to the system. Operating expenses for proprietary funds include the cost of sales and services, administrative expenses, and depreciation on capital assets. All revenues and expenses not meeting this definition are reported as nonoperating revenues and expenses.

When both restricted and unrestricted resources are available for use, it is the government's policy to use restricted resources first, then unrestricted resources as they are needed.

#### NOTES TO FINANCIAL STATEMENTS - CONTINUED

September 30, 2017

#### Note 1 - Summary of Significant Accounting Policies (Continued):

#### D. Assets, Liabilities, Deferred Outflows/Inflows and Net Position/Fund Balance:

#### 1. Deposits and Investments

The government's cash and cash equivalents are considered to be cash on hand, demand deposits, and short-term investments with original maturities of three months or less from the date of acquisition.

Investments of the Town are reported at fair value and are categorized within the fair value hierarchy established in accordance with GASB Statement No. 72, *Fair Value Measurement and Application.* The Town's investments consist of investments authorized per Section 218.415, Florida Statutes.

#### 2. Receivables and Payables

Activity between funds that are representative of lending/borrowing arrangements outstanding at the end of the fiscal year are referred to as either "due to/from other funds" (i.e., the current portion of interfund loans) or "advances to/from other funds" (i.e., the non-current portion of interfund loans). All other outstanding balances between funds are reported as "due to/from other funds". Any residual balances outstanding between the governmental activities and business-type activities are reported in the government-wide financial statements as "internal balances".

Advances between funds, as reported in the fund financial statements, are offset by a non-spendable fund balance in applicable governmental funds to indicate that they are not available for appropriation and are not expendable available financial resources.

All receivables are shown net of an allowance for uncollectibles. The County bills and collects property taxes and remits them to the Town. Town property tax revenues are recognized when levied to the extent that they result in current receivables.

All property is reassessed according to its fair value on the lien date, or January 1 of each year. Taxes are levied on October 1 of each year. Discounts are allowed for early payment at the rate of 4% in the month of November, 3% in the month of December, 2% in the month of January, and 1% in the month of February. The taxes paid in March are without discount. All unpaid taxes become delinquent on April 1 following the year in which they are assessed. On or around May 31 following the tax year, certificates are sold for all delinquent taxes on real property.

#### NOTES TO FINANCIAL STATEMENTS - CONTINUED

September 30, 2017

#### Note 1 - Summary of Significant Accounting Policies (Continued):

## D. Assets, Liabilities, Deferred Outflows/Inflows and Net Position/Fund Balance (Continued):

#### 3. Inventories and Prepaid Items

All inventories are valued at cost using the first-in/first-out (FIFO) method. Inventories of governmental funds are recorded as expenditures when consumed rather than when purchased.

Certain payments to vendors reflect costs applicable to future accounting periods and are recorded as prepaid items in both government-wide and fund financial statements.

#### 4. Restricted Assets

The use of certain assets of the Water fund may be restricted by specific provisions of town ordinances and/or agreements with various parties. Assets so designated are identified as restricted assets on the balance sheet.

#### 5. Capital Assets

Capital assets, which include property, plant, equipment, and infrastructure assets (e.g., roads, bridges, sidewalks, and similar items), are reported in the applicable governmental or business-type activities columns in the government-wide financial statements. Capital assets are defined by the Town's capitalization policy as assets with an initial, individual cost of \$1,000 or more and an estimated useful life in excess of one year. Such assets are recorded at historical cost or estimated historical cost if purchased or constructed. Donated capital assets are recorded at acquisition value at the date of donation.

The costs of normal maintenance and repairs that do not add to the value of the asset or materially extend asset lives are not capitalized.

Major outlays for capital assets and improvements are capitalized as projects are constructed. Interest incurred during the construction phase of capital assets of business-type activities is included as part of the capitalized value of the assets constructed. No interest was capitalized for the year ended September 30, 2017.

#### NOTES TO FINANCIAL STATEMENTS - CONTINUED

September 30, 2017

#### Note 1 - Summary of Significant Accounting Policies (Continued):

## D. Assets, Liabilities, Deferred Outflows/Inflows and Net Position/Fund Balance (Continued):

#### 5. Capital Assets (Continued):

Property, plant, and equipment of the Town are depreciated using the straightline method over the following estimated useful lives:

Assets	Years
Buildings	30-40
Improvements	10-20
Infrastructure	50
Machinery and Equipment	3-15
Water System	20-50

#### 6. Compensated Absences

The Town provides paid time off (PTO) for its employees. Since the Town's policy is to only pay PTO when it is used, there are no amounts accrued on the financial statements. Unused PTO is not allowed to be carried forward into subsequent fiscal years.

Effective July 2017, policy was updated to allow employees to cash out up to 50% of their banked hours after voluntarily leaving employment. No payout will be given if terminated from employment.

#### 7. Long-Term Obligations

In the government-wide financial statements, and proprietary fund types in the fund financial statements, long-term debt and other long-term obligations are reported as liabilities in the applicable governmental activities, business-type activities, or proprietary fund type statement of net position. Bond premiums and discounts are deferred and amortized over the life of the bonds using the effective interest method. Bonds payable are reported net of the applicable bond premium or discount.

In the fund financial statements, governmental fund types recognize bond premiums and discounts during the current period. The face amount of debt issued is reported as other financing sources. Premiums received on debt issuances are reported as other financing sources while discounts on debt issuances are reported as other financing uses. The Town has no long-term debt outstanding at September 30, 2017.

#### NOTES TO FINANCIAL STATEMENTS - CONTINUED

September 30, 2017

#### Note 1 - Summary of Significant Accounting Policies (Continued):

## D. Assets, Liabilities, Deferred Outflows/Inflows and Net Position/Fund Balance (Continued):

#### 8. Deferred Outflows/Inflows of Resources

In addition to assets, the statement of financial position will sometimes report a separate section for deferred outflows of resources. This separate financial statement element, *deferred outflows of resources*, represents a consumption of net position that applies to a future period(s) and so will *not* be recognized as an outflow of resources (expense/expenditure) until then. The Town has one item that qualifies for reporting in this category, which is the deferred outflows of pension earnings.

In addition to liabilities, the statement of financial position will sometimes report a separate section for deferred inflows of resources. This separate financial statement element, *deferred inflows of resources*, represents an acquisition of net position that applies to a future period(s) and so will *not* be recognized as an inflow of resources (revenue) until that time. The Town has one item that qualifies for reporting in this category, which is the deferred inflows of pension earnings.

#### 9. Net Position Flow Assumptions

Sometimes the Town will fund outlays for a particular purpose from both restricted (e.g., restricted bond or grant proceeds) and unrestricted resources. In order to calculate the amounts to report as restricted net position and unrestricted net position in the government-wide and proprietary fund financial statements a flow assumption must be made about the order in which the resources are considered to be applied. It is the Town's policy to consider restricted net position to have been depleted before unrestricted net position is applied.

#### **10. Fund Balance Flow Assumptions**

Sometimes the Town will fund outlays for a particular purpose from both restricted and unrestricted resources (total of committed, assigned, and unassigned fund balance). In order to calculate the amounts to report as restricted, committed, assigned, and unassigned fund balance in the governmental fund financial statements a flow assumption must be made about the order in which the resources are considered to be applied. It is the Town's policy to consider restricted fund balance to have been depleted before using any of the components of unrestricted fund balance. Further, when the components of unrestricted fund balance. Further, when the components of unrestricted fund balance is depleted first, followed by assigned fund balance. Unassigned fund balance is applied last.

#### NOTES TO FINANCIAL STATEMENTS - CONTINUED

September 30, 2017

#### Note 1 - Summary of Significant Accounting Policies (Continued):

## D. Assets, Liabilities, Deferred Outflows/Inflows and Net Position/Fund Balance (Continued):

#### 11. Fund Balance Policies

Fund balance of governmental funds is reported in various categories based on the nature of any limitations requiring the use of resources for specific purposes. The Town itself can establish limitations on the use of resources through either a commitment (committed fund balance) or an assignment (assigned fund balance).

The committed fund balance classification includes amounts that can be used only for the specific purposes determined by a formal action of the town's highest level of decision-making authority. The Council is the highest level of decisionmaking authority for the town that can, by adoption of a resolution prior to the end of the fiscal year, commit fund balance. Once adopted, the limitation imposed by the resolution remains in place until a similar action is taken (the adoption of another resolution) to remove or revise the limitation.

Amounts in the assigned fund balance classification are intended to be used by the town for specific purposes but do not meet the criteria to be classified as committed. The council has maintained authority to assign fund balance. The council may also assign fund balance as it does when appropriating fund balance to cover a gap between estimated revenue and appropriations in the subsequent year's appropriated budget. Unlike commitments, assignments generally only exist temporarily. In other words, an additional action does not normally have to be taken for the removal of an assignment. Conversely, as discussed above, an additional action is essential to either remove or revise a commitment.

#### 12. Estimates

The preparation of financial statements in conformity with GAAP requires management to make estimates and assumptions that affect the reported amounts of assets, liabilities and disclosures of contingent assets and liabilities as of the financial statement date and the reported amounts of revenues and expenses or expenditures during the reporting period. Actual results could differ from those estimates.

#### NOTES TO FINANCIAL STATEMENTS - CONTINUED

September 30, 2017

#### Note 2 - Stewardship, Compliance, and Accountability

#### A. Budgetary Information

The Town follows these procedures in establishing the budgetary data reflected in the financial statements:

- Prior to the end of the fiscal year, the Town Clerk submits to the Town Council a proposed operating budget for the fiscal year commencing the following October
  The operating budget includes proposed expenditures and the means of financing them.
- (2) The general summary of the budget and notice of public hearing is published in the local newspaper. Public hearings are conducted to obtain taxpayer comments. Prior to October 1, budgets are legally enacted through passage of an ordinance or resolution.
- (3) Any transfer of budgeted amounts within and between divisions and departments must be approved by a majority vote of the Town Council and any revisions that alter the total appropriations of any fund must be approved by the a majority vote of the Town Council. The level of classification detail at which expenditures may not legally exceed appropriations is the department level.
- (4) Appropriations lapse at the close of the fiscal year to the extent they have not been expended.
- (5) Budgets are adopted for the general fund and special revenue funds on a basis consistent with accounting principles generally accepted in the United States of America. Budgets are also adopted for the enterprise funds; however, this data is not presented under generally accepted accounting principles.
- (6) The Town Council, by ordinance or resolution, may make supplemental appropriations in excess of those originally estimated for the year up to the amount of available revenues. Budgeted amounts presented in the accompanying financial statements have been adjusted for legally authorized revisions.

#### B. Expenditures in Excess of Appropriations

The General Fund contained expenditures in excess of appropriations in the general government, physical environment, and culture and recreation departments for the year ended September 30, 2017.

## NOTES TO FINANCIAL STATEMENTS - CONTINUED

September 30, 2017

#### Note 3 - Deposits and Investments:

#### **Deposits**

At year-end, the carrying amount of the Town's deposits was \$2,237,839 and the bank balance was \$2,292,471.

All bank deposits were covered by Federal Depository Insurance or by collateral held in banks that are members of the State of Florida's Collateral Pool as specified under Florida law. Florida Statutes provide for collateral pooling by banks and savings and loans. This limits local government deposits to "authorized depositories".

#### **Investments**

The Town categorizes its fair value measurements within the fair value hierarchy established by generally accepted accounting principles. The fair value is the price that would be received to sell an asset, or paid to transfer a liability, in an orderly transaction between market participants at the measurement date. The hierarchy is based on the valuation inputs used to measure the fair value of the asset. The Town uses a market approach in measuring fair value that uses prices and other relevant information generated by market transactions involving identical or similar assets, liabilities, or groups of assets and liabilities.

Assets or liabilities are classified into one of three levels. Level 1 is the most reliable and is based on quoted price for identical assets, or liabilities, in an active market. Level 2 uses significant other observable inputs when obtaining quoted prices for identical or similar assets, or liabilities, in markets that are not active. Level 3 is the least reliable, and uses significant unobservable inputs that uses the best information available under the circumstances, which includes the Town's own data in measuring unobservable inputs. The Town had no investments as defined by GASB Statement No. 72 as of September 30, 2017.

The Town's investment policies are governed by Florida Statutes, which allow the following investments:

- (a) Florida Local Government Surplus Funds Trust Fund Investment Pool (SBA LGIP)
- (b) Securities and Exchange Commission registered money market funds with the highest credit quality rating from a nationally recognized rating agency.
- (c) Interest bearing time deposit or savings accounts in qualified public depositories
- (d) Direct obligations of the U.S. Treasury

## NOTES TO FINANCIAL STATEMENTS - CONTINUED

September 30, 2017

## Note 3 - Deposits and Investments (Continued):

#### **Investments (Continued):**

The Town does not have an investment policy that addresses credit risk, concentration of credit risk, custodial credit risk, or interest rate risk. However, all deposits are potentially subject to custodial credit risk. The Town policy requires that bank deposits be secured as provided by Chapter 280, Florida Statutes. This law requires local governments to deposit funds only in financial institutions designated as qualified public depositories by the Chief Financial Officer of the State of Florida, and creates the Public Deposit Trust Fund, a multiple financial institution pool with the ability to assess its member financial institutions for collateral shortfalls if a default or insolvency has occurred. At September 30, 2017, all of the Town's bank deposits were in qualified public depositories.

#### Note 4 - Receivables:

Receivables as of September 30, 2017 for the general fund total \$40,215 and represent garbage service fees and franchise and utility taxes receivable. Water fund receivables total \$51,048 and represent water service fees receivable. No allowance has been recorded for either amount because uncollectable balances have historically been insignificant.

# NOTES TO FINANCIAL STATEMENTS - CONTINUED

September 30, 2017

# Note 5 - Capital Assets:

Capital asset activity for the year ended September 30, 2017 was as follows:

	Beginning Balance	Increases	Decreases	Ending Balance
Governmental Activities:				
Capital assets, not being				
depreciated:				
Land	\$ 490,804	\$ -	\$ -	\$ 490,804
Total capital assets, not being				
depreciated	490,804			490,804
Capital assets, being				
depreciated:				
Buildings	1,018,654	-	(609)	1,018,045
Improvements	1,075,578	66,524	(36,418)	1,105,684
Infrastructure	1,230,637	-	(800)	1,229,837
Machinery and equipment	1,274,641	6,202	(98,670)	1,182,173
Total capital assets, being				
depreciated	4,599,510	72,726	(136,497)	4,535,739
Less accumulated depreciation for:				
Buildings	(338,946)	(22,910)	290	(361,566)
Improvements	(477,707)	(65,755)	32,960	(510,502)
Infrastructure	(709,941)	(36,268)	184	(746,025)
Machinery and equipment	(1,176,775)	(35,500)	98,589	(1,113,686)
Total accumulated depreciation	(2,703,369)	(160,433)	132,023	(2,731,779)
Total capital assets, being				
depreciated, net	1,896,141	(87,707)	(4,474)	1,803,960
Government activities capital				
assets, net	\$ 2,386,945	\$ (87,707)	\$ (4,474)	\$ 2,294,764

# NOTES TO FINANCIAL STATEMENTS - CONTINUED

September 30, 2017

# Note 5 - Capital Assets (Continued):

		eginning Balance	In	creases	De	creases	Ending Balance
Business-type Activities:	-						 
Capital assets, not being depreciated:							
Land	\$	300,963	\$	-	\$	-	\$ 300,963
Total capital assets, not being		<u> </u>					 <u> </u>
depreciated		300,963					 300,963
Capital assets, being depreciated:							
Water system		1,749,174		2,156		(13,577)	1,737,753
Machinery and equipment		196,075		3,685		(31,049)	168,711
Total capital assets, being							
depreciated		1,945,249		5,841		(44,626)	 1,906,464
Less accumulated depreciation for:							
Water system		(867,479)		(47,064)		8,055	(906,488)
Machinery and equipment		(113,486)		(8,378)		30,522	 (91,342)
Total accumulated depreciation		(980,965)		(55,442)		38,577	 (997,830)
Total capital assets, being							
depreciated, net		964,284		(49,601)		(6,049)	 908,634
Business-type activities capital							
assets, net	\$	1,265,247	\$	(49,601)	\$	(6,049)	\$ 1,209,597

Depreciation expense was charged to functions/programs as follows:

Governmental Activities:	
General government	\$ 34,323
Public safety	22,669
Transportation	30,033
Culture and recreation	73,408
Total Depreciation Expense - governmental activities	\$ 160,433
Business-type Activities:	
Water	\$ 55,442
Total Depreciation Expense - business type activities	\$ 55,442

## NOTES TO FINANCIAL STATEMENTS - CONTINUED

September 30, 2017

## Note 6 - Long-Term Liabilities:

## **Changes in Long-Term Liabilities**

Long-term liability activity for the year ended September 30, 2017 was as follows:

	ginning alance	Ad	ditions	Ree	ductions	Ending alance	Due Within One Year
Governmental Activities: Net pension liability	\$ 89,411	\$	_	\$	(1,238)	\$ 88,173	\$ -
Governmental activity long-term liabilities	\$ 89,411	\$	-	\$	(1,238)	\$ 88,173	\$ -
Business-Type Activities: Net pension liability	\$ 96.378	\$	1,398	\$		\$ 97,776	\$ -
Business-type activity long-term liabilities	\$ 96,378	\$	1,398	\$		\$ 97,776	\$

#### Note 7 - Interfund Receivables, Payables and Transfers:

The General Fund transferred \$48,170 to the Fire Fund to fund operations in the first year of the Fund's operations. Amounts payable to the General Fund from the Water Fund of \$4,227 relate to disbursements made on behalf of the Water Fund near the end of the fiscal year. Balances are expected to be reimbursed to the General Fund in the subsequent year.

#### Note 8 - Florida Retirement System:

<u>Plan Description</u> Town employees participate in the Florida Retirement System ("System"), a cost-sharing multiple employer public employee retirement plan administered by the State of Florida Department of Management Services, Division of Retirement, to provide retirement and survivor benefits to participating public employees. Chapter 121, Florida Statutes establishes the authority for participant eligibility, contribution requirements, vesting eligibility and benefit provisions.

Early retirement benefits may also be provided; however there is a reduction in benefits for each year prior to normal retirement. Generally, membership is compulsory for all full-time and part-time employees. There is a 3% requirement for employees to contribute to FRS effective July 1, 2011.

The 2007 Florida Legislature continued the uniform contribution rate system under which participating employers make uniform contributions to support the FRS Pension Plan and the Retiree Health Insurance Subsidy (HIS Plan). Under Section 121.405, Florida Statutes, FRS also provides a defined contribution plan (Investment Plan) alternative to the FRS defined benefit pension plan. Employers contribute based upon blended rates determined as a percentage of the total payroll for each class or subclass of FRS membership, regardless of which retirement plan individuals elect.

## NOTES TO FINANCIAL STATEMENTS - CONTINUED

September 30, 2017

## Note 8 - Florida Retirement System (Continued):

The State of Florida issues a report that includes financial statements and required supplementary information for FRS. That report may be obtained by writing to Florida Retirement System, Tallahassee, Florida 32399-1560.

<u>Funding Policy</u>: The FRS has ten (10) classes of membership. Only one (1) class is applicable to the Town's eligible employees. This class, with descriptions and contribution rates in effect during the period ended September 30, 2017 are as follows:

<u>Regular Class</u> Members not qualifying for other classes (10.92% [includes 3% employee contribution] from July 1, 2017 through September 30, 2017 and 10.52% [includes 3% employee contribution] from October 1, 2016 through June 30, 2017).

These employer contribution rates include 1.66% and 1.66% HIS Plan subsidy for the periods October 1, 2016 through June 30, 2017 and from July 1, 2017 through September 30, 2017, respectively.

#### Pension Plan (FRS)

<u>Plan Description</u> - The Pension Plan is a cost-sharing multiple-employer defined benefit pension plan, with a Deferred Retirement Option Program ("DROP") for eligible employees.

<u>Benefits Provided</u> - Benefits under the Pension Plan are computed on the basis of age, average final compensation, and service credit. For Pension Plan members enrolled before July 1, 2011, Regular class members who retire at or after age 62 with at least six years of credited service or 30 years of service regardless of age are entitled to a retirement benefit payable monthly for life, equal to 1.6% of their final average compensation based on the five highest years of salary, for each year of credited service. Vested members with less than 30 years of service class members who retire at or after age 62 with at least six years of credited service or 30 years of service class members who retire at or after age 62 with at least six years of credited service or 30 years of service regardless of age are entitled to a retirement benefits. Senior Management Service class members who retire at or after age 62 with at least six years of credited service or 30 years of service regardless of age are entitled to a retirement benefits. Senior Management Service or 30 years of service regardless of age are entitled to a retirement benefit payable monthly for life, equal to 2.0% of their final average compensation based on the five highest years of salary for each year of credited service.

As provided in Section 121.101, Florida Statutes, if the member is initially enrolled in the Pension Plan before July 1, 2011, and all service credit was accrued before July 1, 2011, the annual cost-of- living adjustment is three percent per year. If the member is initially enrolled before July 1, 2011, and has service credit on or after July 1, 2011, there is an individually calculated cost-of-living adjustment. The annual cost-of-living adjustment is a proportion of three percent determined by dividing the sum of the pre-July 2011 service credit by the total service credit at retirement multiplied by three percent.

## NOTES TO FINANCIAL STATEMENTS - CONTINUED

September 30, 2017

## Note 8 - Florida Retirement System (Continued):

## Pension Plan (FRS) (Continued)

For Plan members enrolled on or after July 1, 2011, the vesting requirement is extended to eight years of credited service for all these members and increasing normal retirement to age 65 or 33 years of service regardless of age for Regular, Senior Management Service, and Elected Officers' class members, and to age 60 or 30 years of service regardless of age for Special Risk and Special Risk Administrative Support class members. Also, the final average compensation for all these members will be based on the eight highest years of salary.

In addition to the above benefits, the DROP program allows eligible members to defer receipt of monthly retirement benefit payments while continuing employment with a FRS employer for a period not to exceed 60 months after electing to participate. Deferred monthly benefits are held in the FRS Trust Fund and accrue interest. There are no required contributions by DROP participants.

<u>Contributions</u> - Effective July 1, 2011, all enrolled members of the FRS, other than DROP participants, are required to contribute three percent of their salary to the FRS. In addition to member contributions, governmental employers are required to make contributions to the FRS based on state-wide contribution rates established by the Florida Legislature. These rates are updated as of July 1 of each year.

The Town's contributions to the Pension Plan totaled \$9,136 for the fiscal year ended September 30, 2017.

Pension Liabilities, Pension Expense, and Deferred Outflows of Resources and Deferred Inflows of Resources Related to Pensions - At September 30, 2017, the Town reported a liability of \$109,476 for its proportionate share of the Pension Plan's net pension liability. The net pension liability was measured as of June 30, 2017, and the total pension liability used to calculate the net pension liability was determined by an actuarial valuation as of July 1, 2017. The Town's proportionate share of the net pension liability was based on the Town's 2017 fiscal year contributions relative to the 2016 fiscal year contributions of all participating members. At June 30, 2017, the Town's proportionate share was .00037 percent, which was an increase (decrease) of (.00001) percent from its proportionate share measured as of June 30, 2016.

## NOTES TO FINANCIAL STATEMENTS - CONTINUED

September 30, 2017

## Note 8 - Florida Retirement System (Continued):

## Pension Plan (FRS) (Continued)

For the fiscal year ended September 30, 2017, the Town recognized pension expense of \$19,902. In addition, the Town reported deferred outflows of resources and deferred inflows of resources related to pensions from the following sources:

Description	O	Deferred utflow of esources	Deferred Inflows of Resources	
Differences Between Expected and				
Actual Experience	\$	10,047	\$	606
Change of Assumptions		36,792		-
Net Difference Between Projected and Actual				
Earnings on Pension Plan Investments		-		2,713
Changes in Proportion and Differences				
Between Pension Plan Contributions				
and Proportionate Share of Contributions		5,952		2,358
Pension Plan Contributions Subsequent to				
the Measurement Date		2,508		-
	\$	55,299	\$	5,677

The deferred outflows of resources related to the Pension Plan, totaling \$2,508 resulting from Town contributions to the Plan subsequent to the measurement date, will be recognized as a reduction of the net pension liability in the fiscal year ended September 30, 2018. Other amounts reported as deferred outflows of resources and deferred inflows of resources related to the Pension Plan will be recognized in pension expense as follows:

Year Ended September 30,	
2018	\$ 7,349
2019	16,767
2020	11,473
2021	2,012
2022	6,911
Thereafter	 2,602
	\$ 47,114

<u>Actuarial Assumptions</u> - The total pension liability in the June 30, 2017 actuarial valuation was determined using the following actuarial assumption, applied to all period included in the measurement:

Inflation	2.60%
Salary Increases	3.25%, average, including inflation
Investment Rate of Return	7.10%, net of pension plan investment
	expense, including inflation

## NOTES TO FINANCIAL STATEMENTS - CONTINUED

September 30, 2017

## Note 8 - Florida Retirement System (Continued):

## Pension Plan (FRS) (Continued)

Mortality rates were based on the Generational RP-2000 with Projection Scale BB tables.

The actuarial assumptions used in the July 1, 2017, valuation were based on the results of an actuarial experience study for the period July 1, 2008 through June 30, 2013.

The long-term expected rate of return on Pension Plan investments was not based on historical returns, but instead is based on a forward-looking capital market economic model. The allocation policy's description of each asset class was used to map the target allocation to the asset classes shown below. Each asset class assumption is based on a consistent set of underlying assumptions and includes an adjustment for the inflation assumption. The target allocation and best estimates of arithmetic and geometric real rates of return for each major asset class are summarized in the following table:

Asset Class	Target Allocation (1)	Annual Arithmetic Return	Compound Annual (Geometric) Return	Standard Deviation
Cash	1.00%	3.00%	3.00%	1.80%
Fixed Income	18.00%	4.50%	4.40%	4.20%
Global Equity	53.00%	7.80%	6.60%	17.00%
Real Estate	10.00%	6.60%	5.90%	12.80%
Private Equity	6.00%	11.50%	7.80%	30.00%
Strategic Investments	12.00%	6.10%	5.60%	9.70%
Total	100.00%			
Assumed Inflation - Mean			2.60%	1.90%

(1) As outlined in the Pension Plan's investment policy

<u>Discount Rate</u> - The discount rate used to measure the total pension liability was 7.10%. The Pension Plan's fiduciary net position was projected to be available to make all projected future benefit payments of current active and inactive employees. Therefore, the discount rate for calculation the total pension liability is equal to the long-term expected rate of return.

## NOTES TO FINANCIAL STATEMENTS - CONTINUED

September 30, 2017

## Note 8 - Florida Retirement System (Continued):

## Pension Plan (FRS) (Continued)

<u>Sensitivity of the Town's Proportionate Share of the Net Position Liability to Changes in the</u> <u>Discount Rate</u> - The following represents the Town's proportionate share of the net pension liability calculated using the discount rate of 7.10%, as well as what the Town's proportionate share of the net pension liability would be if it were calculated using a discount rate that is one percentage point lower (6.10%) or one percentage point higher (8.10%) than the current rate:

	N	Discount Rate Minus 1% 6.10%		Current count Rate 7.10%	Discount Rate Plus 1% 8.10%	
Town's Proportionate Share of Net Pension Liability (FRS)	\$	198,145	\$	109,476	\$	35,860

<u>Pension Plan Fiduciary Net Position</u> - Detailed information regarding the Pension Plan's fiduciary net position is available in the separately issued FRS Pension Plan and Other State-Administered Systems Comprehensive Annual Financial Report.

<u>Payables to the Pension Plan</u> - At September 30, 2017, the Town reported a payable in the amount of \$491 for outstanding contributions to the Pension Plan required for the fiscal year ended September 30, 2017.

#### HIS Plan

<u>Plan Description</u> - The HIS Plan is a cost-sharing multiple-employer defined benefit pension plan established under Section 112.363, Florida Statutes, and may be amended by the Florida legislature at any time. The benefit is a monthly payment to assist retirees of Stateadministered retirement systems in paying their health insurance costs and is administered by the Florida Department of Management Services, Division of Retirement.

<u>Benefits Provided</u> - For the fiscal year ended September 30, 2017, eligible retirees and beneficiaries received a monthly HIS payment of \$5 for each year of creditable service completed at the time of retirement, with a minimum HIS payment of \$30 and a maximum HIS payment of \$150 per month. To be eligible to receive these benefits, a retiree under a State-administered retirement system must provide proof of health insurance coverage, which may include Medicare.

## NOTES TO FINANCIAL STATEMENTS - CONTINUED

September 30, 2017

## Note 8 - Florida Retirement System (Continued):

#### HIS Plan (Continued)

<u>Contributions</u> - The HIS Plan is funded by required contributions from FRS participating employers as set by the Florida Legislature. Employer contributions are a percentage of gross compensation for all active FRS members. For the fiscal year ended September 30, 2017, the HIS contribution for the period October 1, 2016 through June 30, 2017 and from July 1, 2017 through September 30, 2017 was 1.66% and 1.66%, respectively. The Town contributed 100% of its statutorily required contributions for the current and preceding three years. HIS Plan contributions are deposited in a separate trust fund from which payments are authorized. HIS Plan benefits are not guaranteed and are subject to annual legislative appropriation. In the event legislative appropriation or available funds fail to provide full subsidy benefits to all participants, benefits may be reduced or cancelled.

The Town's contributions to the HIS Plan totaled \$3,765 for the fiscal year ended September 30, 2017.

Pension Liabilities, Pension Expense, and Deferred Outflows of Resources and Deferred Inflows of Resources Related to Pensions - At September 30, 2017, the Town reported a liability of \$76,464 for its proportionate share of the HIS Plan's net pension liability. The net pension liability was measured as of June 30, 2017, and the total pension liability used to calculate the net pension liability was determined by an actuarial valuation as of July 1, 2017. The Town's proportionate share of the net pension liability was based on the Town's 2017 fiscal year contributions relative to the 2016 fiscal year contributions of all participating members. At June 30, 2017, the Town's proportionate share was .00072 percent, which was an increase (decrease) of (.00004) percent from its proportionate share measured as of June 30, 2016.

For the fiscal year ended September 30, 2017, the Town recognized pension expense of \$5,597. In addition, the Town reported deferred outflows of resources and deferred inflows of resources related to pensions from the following sources:

Description	0	Deferred utflow of esources	Deferred Inflows of Resources	
Differences Between Expected and				
Actual Experience	\$	-	\$	159
Change of Assumptions		10,748		6,612
Net Difference Between Projected and Actual				
Earnings on Pension Plan Investments		42		-
Changes in Proportion and Differences				
Between Pension Plan Contributions				
and Proportionate Share of Contributions		1,838		4,018
Pension Plan Contributions Subsequent to				
the Measurement Date		841		-
	\$	13,469	\$	10,789

## NOTES TO FINANCIAL STATEMENTS - CONTINUED

September 30, 2017

## Note 8 - Florida Retirement System (Continued):

## HIS Plan (Continued)

The deferred outflows of resources related to the HIS Plan, totaling \$841 resulting from Town contributions to the HIS Plan subsequent to the measurement date, will be recognized as a reduction of the net pension liability in the fiscal year ended September 30, 2018. Other amounts reported as deferred outflows of resources and deferred inflows of resources related to the HIS Plan will be recognized in pension expense as follows:

Year Ended September 30,	
2018	\$ 1,033
2019	1,025
2020	1,021
2021	683
2022	(142)
Thereafter	(1,781)
	\$ 1,839

<u>Actuarial Assumptions</u> - The total pension liability in the July 1, 2017, actuarial valuation was determined using the following actuarial assumptions, applied to all periods included in the measurement:

Inflation	2.60%
Salary Increases	3.25%, average, including inflation
Municipal Bond Rate	3.58% net of pension plan investment expense

Mortality rates were based on the Generational RP-2000 with Projection Scale BB tables.

The actuarial assumptions used in the July 1, 2016, valuation were based on the results of an actuarial experience study for the period July 1, 2008 through June 30, 2013.

<u>Discount Rate</u> - The discount rate used to measure the total pension liability was 3.58%. In general, the discount rate for calculating the total pension liability is equal to the single rate equivalent to discounting at the long-term expected rate of return for benefit payments prior to the projected depletion date. Because the HIS benefit is essentially funded on a pay-asyou-go basis, the depletion date is considered to be immediate, and the single equivalent discount rate is equal to the municipal bond rate selected by the HIS Plan sponsor. The Bond Buyer General Obligation 20-Bond Municipal Bond Index was adopted as the applicable municipal bond index.

## NOTES TO FINANCIAL STATEMENTS - CONTINUED

September 30, 2017

## Note 8 - Florida Retirement System (Continued):

## HIS Plan (Continued)

<u>Sensitivity of the Town's Proportionate Share of the Net Position Liability to Changes in the Discount Rate</u> - The following represents the Town's proportionate share of the net pension liability calculated using the discount rate of 3.58%, as well as what the Town's proportionate share of the net pension liability would be if it were calculated using a discount rate that is one percentage point lower (2.58%) or one percentage point higher (4.58%) than the current rate:

	М	count Rate inus 1% 2.58%	Disc	Current count Rate 3.58%	Dis	scount Rate Plus 1% 4.58%
Town's Proportionate Share of Net Pension Liability (FRS)	\$	87,255	\$	76,464	\$	67,475

<u>Pension Plan Fiduciary Net Position</u> - Detailed information regarding the HIS Plan's fiduciary net position is available in the separately issued FRS Pension Plan and Other State-Administered Systems Comprehensive Annual Financial Report.

#### Investment Plan

The SBA administers the defined contribution plan officially titled the FRS Investment Plan. The investment Plan is reported in the SBA's annual financial statements and in the State of Florida Comprehensive Annual Financial Report.

As provided in Section 121.4501, Florida Statutes, eligible FRS members may elect to participate in the Investment Plan in lieu of the FRS defined benefit plan. Town employees participating in DROP are not eligible to participate in the Investment Plan. Employer and employee contributions, including amounts contributed to individual member's accounts, are defined by law, but the ultimate benefit depends in part on the performance of investment funds. Benefit terms, including contribution requirements, for the Investment Plan are established and may be amended by the Florida Legislature. The Investment Plan is funded with the same employer and employee contribution rates that are based on salary and membership class (Regular Class, Senior Management, etc.), as the Pension Plan. Contributions are directed to individual member accounts, and the individual members allocate contributions and account balances among various approved investment choices. Costs of administering the Investment Plan, including the FRS Financial Guidance Program, are funded through an employer contribution of 0.04 percent of payroll and by forfeited benefits of plan members. Allocations to the investment member's accounts during the 2017 fiscal year, as established by Section 121.72, Florida Statutes, are based on a percentage of gross compensation, by class, as follows: Regular class 6.30%, Special Risk Administrative Support class 7.95%, Special Risk class 14.00%, and Senior Management Service class 7.67%.

## NOTES TO FINANCIAL STATEMENTS - CONTINUED

September 30, 2017

## Note 8 - Florida Retirement System (Continued):

## Investment Plan (Continued)

For all membership classes, employees are immediately vested in their own contributions and are vested after one year of service for employer contributions and investment earnings. If an accumulated benefit obligation for service credit originally earned under the Pension Plan is transferred to the Investment Plan, the member must have the years of service required for Pension Plan vesting (including the service credit represented by the transferred funds) to be vested for these funds and the earnings on the funds. Nonvested employer contributions are placed in a suspense account for up to five years. If the employee returns to FRS-covered employment within the five-year period, the employee will regain control over their account. If the employee does not return within the five-year period, the employee will forfeit the accumulated account balance. For the fiscal year ended September 30, 2017, the information for the amount of forfeitures was unavailable from the SBA; however, management believes that these amounts, if any, would be immaterial to the Town.

After termination and applying to receive benefits, the member may rollover vested funds to another qualified plan, structure a periodic payment under the Investment Plan, receive a lump- sum distribution, leave the funds invested for future distribution, or any combination of these options. Disability coverage is provided; the member may either transfer the account balance to the Pension Plan when approved for disability retirement to receive guaranteed lifetime monthly benefits under the Pension Plan, or remain in the Investment Plan and rely upon that account balance for retirement income.

The Town made no contributions during the year ended September 30, 2017, as no employees had elected to participate.

## Note 9 - Commitments and Contingencies:

*Litigation* - The Town is engaged in various liability claims incidental to the conduct of its general government operations at September 30, 2017. While the ultimate outcome of the litigation cannot be determined at this time, management believes that any amounts not covered by insurance, if any, resulting from these lawsuits would not materially affect the financial position of the Town.

**Risk Management** - The Town is exposed to various risks of loss related to torts; theft of, damage to and destruction of assets; errors and omissions; and natural disasters for which the Town carries commercial insurance. There have been no significant reductions in insurance coverage from the prior year and settlements have not exceeded insurance coverage during the past three years.

REQUIRED SUPPLEMENTARY INFORMATION

## **REQUIRED SUPPLEMENTARY INFORMATION**

## SCHEDULE OF TOWN'S PROPORTIONATE SHARE OF NET PENSION LIABILITY - FLORIDA RETIREMENT SYSTEM

September 30, 2017

## Florida Retirement System Last 10 Fiscal Years

	2017	 2016	 2015
Town's Proportion of the Net Pension Liability	0.00037%	0.00038%	0.00039%
Town's Proportionate Share of the Net Pension Liability	\$ 109,476	\$ 96,922	\$ 50,328
Town's Covered-employee Payroll	\$ 263,947	\$ 232,360	\$ 248,515
Town's Proportionate Share of the Net Pension Liability as a Percentage of its Covered-employee Payroll	41.48%	41.71%	20.25%
Plan Fiduciary Net Position as a Percentage of the Total Pension Liability	83.89%	84.88%	92.00%

\* Not available

## Health Insurance Subsidy Last 10 Fiscal Years

	 2017	 2016	2015
Town's Proportion of the Net Pension Liability	0.00072%	0.00076%	0.00076%
Town's Proportionate Share of the Net Pension Liability	\$ 76,464	\$ 88,867	\$ 77,173
Town's Covered-employee Payroll	\$ 263,947	\$ 232,360	\$ 248,515
Town's Proportionate Share of the Net Pension Liability as a Percentage of its Covered-employee Payroll	28.97%	38.25%	31.05%
Plan Fiduciary Net Position as a Percentage of the Total Pension Liability	1.64%	0.97%	0.50%

\* Not available

## **REQUIRED SUPPLEMENTARY INFORMATION**

## SCHEDULE OF TOWN'S PROPORTIONATE SHARE OF NET PENSION LIABILITY - FLORIDA RETIREMENT SYSTEM

September 30, 2017

## Florida Retirement System Last 10 Fiscal Years

	 2017	 2016	 2015
Contractually Required Contribution	\$ 9,136	\$ 10,051	\$ 9,344
Contributions in Relation to the Contractually Required Contributions	 9,136	 10,051	 9,344
Contribution Deficiency (Excess)	\$ _	\$ 	\$ 
Town's Covered Payroll	\$ 263,947	\$ 232,360	\$ 248,515
Contributions as a Percentage of Covered-employee Payroll	3.46%	4.33%	3.76%

### Health Insurance Subsidy Last 10 Fiscal Years

	 2017	 2016	 2015
Contractually Required Contribution	\$ 3,765	\$ 3,802	\$ 2,992
Contributions in Relation to the Contractually Required Contributions	 3,765	 3,802	 2,992
Contribution Deficiency (Excess)	\$ -	\$ -	\$ -
Town's Covered Payroll	\$ 263,947	\$ 232,360	\$ 248,515
Contributions as a Percentage of Covered-employee Payroll	1.43%	1.64%	1.20%

OTHER REPORTS

# MCDIRMIT /// DAVIS CERTIFIED PUBLIC ACCOUNTANTS AND ADVISORS

## INDEPENDENT AUDITOR'S REPORT ON INTERNAL CONTROL OVER FINANCIAL REPORTING AND ON COMPLIANCE AND OTHER MATTERS BASED ON AN AUDIT OF FINANCIAL STATEMENTS PERFORMED IN ACCORDANCE WITH GOVERNMENT AUDITING STANDARDS

The Honorable Mayor and Town Council *Town of Montverde, Florida* 

We have audited, in accordance with auditing standards generally accepted in the United States of America and the standards applicable to financial audits contained in *Government Auditing Standards* issued by the Comptroller General of the United States, the financial statements of the governmental activities, business-type activities, and each major fund of the *Town of Montverde, Florida*, as of and for the year ended September 30, 2017, and the related notes to the financial statements, which collectively comprise the Town's basic financial statements and have issued our report thereon dated May 16, 2018.

## Internal Control Over Financial Reporting

In planning and performing our audit of the financial statements, we considered the *Town of Montverde, Florida's* internal control over financial reporting (internal control) to determine the audit procedures that are appropriate in the circumstances for the purpose of expressing our opinions on the financial statements, but not for the purpose of expressing an opinion on the effectiveness of *Town of Montverde*'s internal control. Accordingly, we do not express an opinion on the effectiveness of the Town's internal control.

Our consideration of internal control over financial reporting was for the limited purpose described in the preceding paragraph and was not designed to identify all deficiencies in internal control over financial reporting that might be material weaknesses or significant deficiencies, and therefore, material weaknesses or significant deficiencies may exist that were not identified. However, as described in Appendix A to the Management Letter, we identified certain deficiencies in internal control that we consider to be material weaknesses.

A *deficiency in internal control* exists when the design or operation of a control does not allow management or employees, in the normal course of performing their assigned functions, to prevent, or detect and correct misstatements on a timely basis. A *material weakness* is a deficiency, or a combination of deficiencies, in internal control, such that there is a reasonable possibility that a material misstatement of the entity's financial statements will not be prevented, or detected and corrected on a timely basis. We consider the deficiencies described in Appendix A to the Management Letter to be material weaknesses.

A *significant deficiency* is a deficiency, or a combination of deficiencies, in internal control that is less severe than a material weakness, yet important enough to merit attention by those charged with governance.

#### **Compliance and Other Matters**

As part of obtaining reasonable assurance about whether *Town of Montverde's* financial statements are free from material misstatement, we performed tests of its compliance with certain provisions of laws, regulations, contracts and grant agreements, noncompliance with which could have a direct and material effect on the determination of financial statement amounts. However, providing an opinion on compliance with those provisions was not an objective of our audit and, accordingly, we do not express such an opinion. The result of our tests disclosed no instances of noncompliance, or other matters that are required to be reported under *Government Auditing Standards*.

We noted certain other matters that we reported to management of the Town of Montverde, which are detailed in Appendix B to the Management Letter.

#### Town of Montverde's Response to Findings

Town of Montverde's response to the findings identified in our audit are included in this report. The Town's response was not subjected to the auditing procedures applied in the audit of the financial statements and, accordingly, we express no opinion on it.

## Purpose of this Report

The purpose of this report is solely to describe the scope of our testing of internal control and compliance and the results of that testing, and not to provide an opinion on the effectiveness of the entity's internal control or on compliance. This report is an integral part of an audit performed in accordance with *Government Auditing Standards* in considering the entity's internal control and compliance. Accordingly, this communication is not suitable for any other purpose.

McDirmit Davis & Company LLC

Orlando, Florida May 16, 2018

# MCDIRMIT /// DAVIS CERTIFIED PUBLIC ACCOUNTANTS AND ADVISORS

## MANAGEMENT LETTER

Honorable Mayor and Town Council *Town of Montverde, Florida* 

#### **Report on the Financial Statements**

We have audited the financial statements of the *Town of Montverde*, *Florida*, as of and for the fiscal year ended September 30, 2017, and have issued our report thereon dated May 16, 2018.

#### Auditor's Responsibility

We conducted our audit in accordance with auditing standards generally accepted in the United States of America; the standards applicable to financial audits contained in *Government Auditing Standards*, issued by the Comptroller General of the United States; and Chapter 10.550, Rules of the Florida Auditor General.

#### **Other Reports**

We have issued our Independent Auditor's Report on Internal Control over Financial Reporting and on Compliance and Other Matters Based on an Audit of the Financial Statements Performed in Accordance with *Government Auditing Standards* and Independent Accountant's Report on an examination conducted in accordance with *AICPA Professional Standards*, AT-C Section 315, regarding compliance requirements accordance with Chapter 10.550, Rules of the Auditor General. Disclosures in those reports, which are dated May 16, 2018, should be considered in conjunction with this management letter.

#### **Prior Audit Findings**

Section 10.554(1)(i.)1., Rules of the Auditor General, require that we determine whether or not corrective actions have been taken to address findings and recommendations made in the preceding annual financial audit report. Corrective actions have been taken to address the finding in the preceding annual report, except as noted below:

Current Year	FY 2016	FY 2015							
Finding #	Finding #	Finding #							
2017-01	2016-1	N/A							
2017-02	2016-2	N/A							
2017-03	N/A	N/A							

## Tabulation of Uncorrected Audit Findings

#### Official Title and Legal Authority

Section 10.554(1)(i)4., Rules of the Auditor General, requires that the name or official title and legal authority for the primary government and each component unit of the reporting entity be disclosed in this management letter, unless disclosed in the notes to the financial statements. This information has been disclosed in the notes to the financial statements.

MCDIRMIT DAVIS & COMPANY, LLC 934 NORTH MAGNOLIA AVENUE, SUITE 100 ORLANDO, FLORIDA 32803 TELEPHONE: 407-843-5406 FAX: 407-649-9339 EMAIL: INFO@MCDIRMITDAVIS.COM

## **Financial Condition**

Section 10.554(1)(i)5.a. and 10.556(7), Rules of the Auditor General, require us to apply appropriate procedures and communicate the results of our determination as to whether or not the *Town of Montverde, Florida* has met one or more of the conditions described in Section 218.503(1), Florida Statutes, and identification of the specific condition(s) met. In connection with our audit, we determined that the *Town of Montverde, Florida* did not meet any of the conditions described in Section 218.503(1), Florida Statutes.

Pursuant to Sections 10.554(1)(i)5.c. and 10.556(8), Rules of the Auditor General, we applied financial condition assessment procedures for the Town. It is management's responsibility to monitor the *Town of Montverde, Florida*'s financial condition, and our financial condition assessment was based in part on representations made by management and the review of financial information provided by same.

Section 10.554(1)(i)2., Rules of the Auditor General, requires that we communicate any recommendations to improve financial management. See Appendix B.

#### Annual Financial Report

Section 10.554(1)(i)5.b. and 10.556(7), Rules of the Auditor General, require that we apply appropriate procedures and communicate the results of our determination as to whether the annual financial report for the *Town of Montverde, Florida* for the fiscal year ended September 30, 2017, filed with the Florida Department of Financial Services pursuant to Section 218.32(1)(a), Florida Statutes, is in agreement with the annual financial audit report for the fiscal year ended September 30, 2017. In connection with our audit, we determined that these two reports were in agreement.

#### Additional Matters

Section 10.554(1)(i)3., Rules of the Auditor General, requires us to communicate noncompliance with provisions of contracts or grant agreements, or abuse, that have occurred, or are likely to have occurred, that have an effect on the financial statements that is less than material but which warrants the attention of those charged with governance. In connection with our audit, we did not have any such findings.

#### Purpose of this Letter

Our management letter is intended solely for the information and use of the Legislative Auditing Committee, members of the Florida Senate and the Florida House of Representatives, the Florida Auditor General, Federal and other granting agencies, the council members, and applicable management, and is not intended to be and should not be used by anyone other than these specified parties.

McDirmit Davis & Company LLC

Orlando, Florida May 16, 2018

## APPENDIX A - MATERIAL WEAKNESSES

For the Year Ended September 30, 2017

## ML 17-1-Internal Controls Over Recording Transactions in Accordance with GAAP

<u>Criteria</u> - AU-C Section 265 *Communicating Internal Control Related Matters Identified in an Audit*, requires auditors to evaluate whether or not the Town employees have the necessary skills and knowledge to apply generally accepted accounting principles (GAAP) in recording the Town's financial transactions and preparing its financial statements.

<u>Condition</u> - During the course of our audit, we had to recommend multiple adjusting entries be posted, and make several adjustments to capital asset balances, in order for financial statements to be prepared.

<u>Cause</u> - Due to the small size of the Town, the staff does not have the necessary qualifications and training to prepare transactions in accordance with GAAP.

Effect - Material misstatements in financial reporting could go undetected.

<u>Recommendation</u> - We recommend that Town staff receive additional training on governmental accounting standards, as well as make all required adjustments to the yearend financial statements.

#### ML 17-2-Insufficient Segregation of Duties

<u>Criteria</u> - An effectively designed system of internal controls requires sufficient segregation of duties to mitigate the risk of material misstatement, whether due to fraud or error.

<u>Condition</u> - During the course of our audit, we determined that the Town does not segregate duties appropriately to reduce the risk of control failure.

<u>Cause</u> - One employee has responsibility for receiving cash, posting to the general ledger, making adjustments and closing entries, and also assists with the bank reconciliation.

Effect - Material misstatements, whether due to fraud or error, could go undetected.

<u>Recommendation</u> - We recommend that the Town appropriately design and segregate duties between the Finance Department employees to provide sufficient segregation of duties and oversight.

#### APPENDIX B - RECOMMENDATIONS TO IMPROVE FINANCAL MANAGEMENT

For the Year Ended September 30, 2017

#### ML 17-3-Utility Billing Reconciliation

<u>Criteria</u> - An effectively designed system of internal controls requires sufficient account reconciliations to mitigate the risk material misstatement, whether due to fraud or error.

<u>Condition</u> - During the course of our audit, we determined that the Town does not conduct account reconciliations appropriately to reduce the risk of control failure.

<u>Cause</u> - Employees do not complete account reconciliations between the utility billing system and the general ledger system.

Effect - Material misstatements, whether due to fraud or error, could go undetected.

<u>Recommendation</u> - We recommend that the Town perform account reconciliations during the year and at year-end. The implementation of the integrated general ledger and utility system software will also help mitigate the risks.

# MCDIRMIT /// DAVIS CERTIFIED PUBLIC ACCOUNTANTS AND ADVISORS

## INDEPENDENT ACCOUNTANT'S REPORT ON COMPLIANCE WITH THE REQUIREMENTS OF SECTION 218.415, FLORIDA STATUTES

The Honorable Mayor and Town Council *Town of Montverde, Florida* 

We have examined Town of Montverde's (the Town) compliance with the requirements of Section 218.415, Florida Statutes, during the year ended September 30, 2017. Management is responsible for the Town's compliance with those requirements. Our responsibility is to express an opinion on the Town's compliance based on our examination.

Our examination was conducted in accordance with attestation standards established by the American Institute of Certified Public Accountants and the standards applicable to attestation engagements contained in Government Auditing Standards issued by the Comptroller General of the United States and, accordingly, included examining, on a test basis, evidence about the Town's compliance with those requirements and performing such other procedures as we considered necessary in the circumstances. We believe that our examination provides a reasonable basis for our opinion. Our examination does not provide a legal determination on the Town's compliance with specified requirements.

In our opinion, Town of Montverde complied, in all material respects, with the aforementioned requirements for the year ended September 30, 2017.

McDismit Davis & Company LLC

Orlando, Florida May 16, 2018

# MCDIRMIT /// DAVIS CERTIFIED PUBLIC ACCOUNTANTS AND ADVISORS

Honorable Mayor and Town Council *Town of Montverde, Florida* 

We have audited the financial statements of Town *of Montverde* as of and for the year ended September 30, 2017, and have issued our report thereon dated May 16, 2018. Professional standards require that we advise you of the following matters relating to our audit.

## Our Responsibility in Relation to the Financial Statement Audit

As communicated in our engagement letter dated March 21, 2017, our responsibility, as described by professional standards, is to form and express an opinion(s) about whether the financial statements that have been prepared by management with your oversight are presented fairly, in all material respects, in accordance with accounting principles generally accepted in the United States of America. Our audit of the financial statements does not relieve you or management of your respective responsibilities.

Our responsibility, as prescribed by professional standards, is to plan and perform our audit to obtain reasonable, rather than absolute, assurance about whether the financial statements are free of material misstatement. An audit of financial statements includes consideration of internal control over financial reporting as a basis for designing audit procedures that are appropriate in the circumstances, but not for the purpose of expressing an opinion on the effectiveness of the entity's internal control over financial reporting. Accordingly, as part of our audit, we considered the internal control of Town of Montverde solely for the purpose of determining our audit procedures and not to provide any assurance concerning such internal control.

We are also responsible for communicating significant matters related to the audit that are, in our professional judgment, relevant to your responsibilities in overseeing the financial reporting process. However, we are not required to design procedures for the purpose of identifying other matters to communicate to you.

We have provided our findings regarding significant control deficiencies over financial reporting and material weaknesses and other matters noted during our audit in a separate letter to you dated May 16, 2018.

#### Planned Scope and Timing of the Audit

We conducted our audit consistent with the planned scope and timing we previously communicated to you.

## **Compliance with All Ethics Requirements Regarding Independence**

The engagement team, others in our firm, as appropriate, and our firm has complied with all relevant ethical requirements regarding independence.

## **Qualitative Aspects of the Entity's Significant Accounting Practices**

Significant Accounting Policies

Management has the responsibility to select and use appropriate accounting policies. A summary of the significant accounting policies adopted by Town of Montverde is included in Note 1 to the financial statements. There have been no initial selection of accounting policies and no changes in significant accounting policies or their application during 2017. No matters have come to our attention that would require us, under professional standards, to inform you about (1) the methods used to account for significant unusual transactions and (2) the effect of significant accounting policies in controversial or emerging areas for which there is a lack of authoritative guidance or consensus.

#### Significant Accounting Estimates

Accounting estimates are an integral part of the financial statements prepared by management and are based on management's current judgments. Those judgments are normally based on knowledge and experience about past and current events and assumptions about future events. Certain accounting estimates are particularly sensitive because of their significance to the financial statements and because of the possibility that future events affecting them may differ markedly from management's current judgments.

The most sensitive accounting estimates affecting the financial statements are:

Management's estimate for the allowance for doubtful accounts is based on historical loss levels, and an analysis of the individual accounts. We evaluated the key factors and assumptions used to develop the allowance in determining that it is reasonable in relation to the financial statements taken as a whole.

Management's estimation for the allowance for depreciation is based on the estimated useful lives of the capital assets. We evaluated the reasonableness of the useful lives as well as the depreciation methods in determining that it is reasonable in relation to the financial statements taken as a whole.

Management's estimate for the allocation of FRS pension related balances between the governmental activities and the Water Fund are based on the amount of pension contributions required to be made by each reporting unit. We evaluated the reasonableness of the allocation factor in determining that it is reasonable in relation to the financial statements taken as a whole.

#### Financial Statement Disclosures

Certain financial statement disclosures involve significant judgment and are particularly sensitive because of their significance to financial statement users. The most sensitive disclosures affecting Town of Montverde's financial statements relate to revenue recognition as described in Note 1.

#### Significant Difficulties Encountered During the Audit

We encountered no significant difficulties in dealing with management relating to the performance of the audit.

## **Uncorrected and Corrected Misstatements**

For purposes of this communication, professional standards require us to accumulate all known and likely misstatements identified during the audit, other than those that we believe are trivial, and communicate them to the appropriate level of management. Further, professional standards require us to also communicate the effect of uncorrected misstatements related to prior periods on the relevant classes of transactions, account balances or disclosures, and the financial statements as a whole and each applicable opinion unit. Management has corrected all such misstatements.

In addition, professional standards require us to communicate to you all material, corrected misstatements that were brought to the attention of management as a result of audit procedures. The following material misstatements that we identified as a result of our audit procedures were brought to the attention of, and corrected by management:

- Adjust prepaid balances by \$14,912
- Correction of balances due from other governments totaling \$4,801
- Reverse prior year and record current year utility receivables totaling \$8,181
- Accrue additional accounts payable of \$11,784
- Recognize connection fees received in a prior year of \$250,000

#### **Disagreements with Management**

For purposes of this letter, professional standards define a disagreement with management as a matter, whether or not resolved to our satisfaction, concerning a financial accounting, reporting, or auditing matter, which could be significant to Town of Montverde's financial statements or the auditor's report. No such disagreements arose during the course of the audit.

#### **Representations Requested from Management**

We have requested certain written representations from management, which are included in the attached letter dated May 16, 2018.

#### Management's Consultations with Other Accountants

In some cases, management may decide to consult with other accountants about auditing and accounting matters. Management informed us that, and to our knowledge, there were no consultations with other accountants regarding auditing and accounting matters.

#### Other Significant Matters, Findings, or Issues

In the normal course of our professional association with Town of Montverde, we generally discuss a variety of matters, including the application of accounting principles and auditing standards, operating and regulatory conditions affecting the entity, and operational plans and strategies that may affect the risks of material misstatement. None of the matters discussed resulted in a condition to our retention as Town of Montverde's auditors.

This report is intended solely for the use of management, the Town Council and the Auditor General of the State of Florida and is not intended to be and should not be used by anyone other than these specified parties.

Very truly yours,

McDismit Davis & Company LLC

Orlando, Florida May 16, 2018



McDirmit Davis & Company, LLC 934 N Magnolia Avenue Suite 100 Orlando Fl 32803

Re: Management Letter Town of Montverde

In response to the Management Letter dated 6-23-2018 pursuant to the Town of Montverde annual audit for fiscal year ended September 30, 2017, please find below the Town of Montverde management responses to the Management Letter Audit Comments:

## ML 17-1-Internal Controls Over Recording Transactions in Accordance with GAAP

Management agrees that the Town needed to give additional training to Staff. Management has put in place new Software (Black Mountain) and has a qualified government Director of Finance come in monthly for additional training and look over statements.

## ML 17-2-Insufficient Segregation of Duties

Management agrees and has put in place a new design and segregation of duties for the Finance process

## ML 17-3- Utility Billing Reconciliation

Management agrees that the Town of Montverde needed to perform account reconciliation more often and has put in place a monthly reconciliation with our new software that integrates the general ledger and utility accounting.

Many Thanks

## Joe Wynkoop

Mayor

Cell: (407) 496-1673 | Fax: (407) 469-2773 mayor@mymontverde.com